## The School District of Osceola County Monthly Financial Report 4/30/2019



The School District of Osceola County		Fund Types					
Governmental Balance Sheet	Account						
For the Fiscal Year through 4/30/2019	Number	General	Debt Service	Capital Projects	Special Revenue	Internal Service	Total
		100	200	300	400	700	
ASSETS							
Cash and Cash Equivalents	1110	84,917,427.33	1,844.87	144,178,403.71	9,965,381.69	11,695,254.00	250,758,311.60
Investments	1160	11,553,853.22	18,158,755.18	103,722,260.49	12,034,698.55	1,047,966.66	146,517,534.10
Taxes Receivable	1120	0.00	0.00	0.00	0.00	0.00	0.00
Accounts Receivable	1130	13.25	0.00	0.00	0.00	561,441.96	561,455.21
Interest Receivable	1170	0.00	0.00	0.00	0.00	0.00	0.00
Due from Reinsurer	1180	0.00	0.00	0.00	0.00	0.00	0.00
Deposits Receivable	1210	0.00	0.00	0.00	0.00	0.00	0.00
Due from Other Funds	1140	4,780,564.86	0.00	0.00	14,269.52	525,000.00	5,319,834.38
Due from Other Agencies	1220	206,100.98	0.00	676,066.09	447,716.55	0.00	1,329,883.62
Inventory	1150	2,224,885.53	0.00	0.00	1,077,716.68	0.00	3,302,602.21
Prepaid Items	1230	0.00	0.00	0.00	0.00	1,255,084.17	1,255,084.17
Capital Assets	1300	0.00	0.00	0.00	0.00	3,446,441.23	3,446,441.23
Total Assets		103,682,845.17	18,160,600.05	248,576,730.29	23,539,782.99	18,531,188.02	412,491,146.52
LIABILITIES AND FUND BALANCES							
LIABILITIES							
Salaries and Benefits Payable	2110	0.00	0.00	0.00	15,086.98	0.00	15,086.98
Payroll Deductions and Withholdings	2170	0.00	0.00	0.00	0.00	0.00	0.00
Accounts Payable	2120	13,549.96	0.00	0.00	0.00	538,990.31	552,540.27
Judgments Payable	2130	0.00	0.00	0.00	0.00	0.00	0.00
Construction Contracts Payable	2140	0.00	0.00	0.00	0.00	0.00	0.00
Construction Contracts Payable-Retained	2150	0.00	0.00	0.00	0.00	0.00	0.00
Matured Interest Payable	2190	0.00	0.00	0.00	0.00	0.00	0.00
Due to Fiscal Agent	2240	0.00	0.00	0.00	0.00	0.00	0.00
Sales Tax Payable	2260	2,676.18	0.00	0.00	506.48	0.00	3,182.66
Estimated Liability Self Insurance	2270	0.00	0.00	0.00	0.00	4,321,752.96	4,321,752.96
Accrued Interest Payable	2210	0.00	0.00	0.00	0.00	0.00	0.00
Deposits Payable	2220	0.00	0.00	0.00	0.00	0.00	0.00
Due to Other Agencies	2230	2,480,241.58	0.00	0.00	302,131.04	0.00	2,782,372.62
Due to Other Funds	2160	42.65	0.00	539.70	4,679,251.03	640,000.00	5,319,833.38
Deferred Revenue	2410	24,268.49	0.00	0.00	114,700.18	0.00	138,968.67
Total Liabilities		2,520,778.86	0.00	539.70	5,111,675.71	5,500,743.27	13,133,737.54
FUND BALANCES							
Total Fund Balances	2700	101,162,066.31	18,160,600.05	248,576,190.59	18,428,107.28	13,030,444.75	399,357,408.98
Total Liabilities and Fund Balances		103,682,845.17	18,160,600.05	248,576,730.29	23,539,782.99	18,531,188.02	412,491,146.52

		General Fund				
The School District of Osceola County						
Revenue & Expenditures - Budget And Actual	Account	Budgeted Amounts		Actual	Percentage of	
For the Fiscal Year through 4/30/2019	Number	Original	Current	Amounts	Current Budget	
REVENUE						
Federal Direct	3100	560,000.00	560,000.00	440,871.18	78.73%	
Federal Through State	3200	7,492,094.00	7,664,122.00	6,740,736.41	87.95%	
State Sources	3300	378,045,697.37	362,858,832.46	303,861,745.30	83.74%	
Local Sources	3400	140,996,655.38	141,326,558.23	137,839,737.84	97.53%	
Total Revenues		527,094,446.75	512,409,512.69	448,883,090.73	87.60%	
EXPENDITURES						
Current:						
Instruction	5000	371,028,065.89	356,658,775.82	276,383,416.62	77.49%	
Pupil Personnel Services	6100	26,905,759.77	26,905,759.77	20,611,356.66	76.61%	
Instructional Media Services	6200	5,173,438.93	5,166,117.95	3,924,391.08	75.96%	
Instruction and Curriculum Development Services	6300	14,633,683.12	14,633,683.12	11,259,775.29	76.94%	
Instructional Staff Training Services	6400	6,391,176.85	6,391,176.85	4,635,850.62	72.54%	
Instruction Related Technology	6500	4,877,967.12	4,877,967.12	3,758,284.12	77.05%	
Board	7100	1,466,654.35	1,466,654.35	954,470.61	65.08%	
General Administration	7200	1,730,501.16	1,730,501.16	1,499,700.01	86.66%	
School Administration	7300	27,158,215.22	27,158,215.22	20,410,443.64	75.15%	
Facilities Acquisition and Construction	7400	5,696,433.57	5,696,433.57	4,290,002.45	75.31%	
Fiscal Services	7500	2,480,585.09	2,487,025.55	2,091,145.84	84.08%	
Food Services	7600	213,943.97	813,943.97	360,745.90	44.32%	
Central Services	7700	8,342,735.84	8,481,590.63	7,378,826.43	87.00%	
Pupil Transportation Services	7800	24,361,182.93	24,411,182.93	18,977,327.75	77.74%	
Operation of Plant	7900	37,520,990.17	37,561,993.54	27,133,957.87	72.24%	
Maintenance of Plant	8100	10,300,577.09	10,343,790.91	8,264,475.05	79.90%	
Administrative Tech Services	8200	6,111,454.39	6,111,454.39	4,953,204.02	81.05%	
Community Services	9100	5,619,223.37	5,629,185.74	2,765,908.43	49.14%	
Debt Service	9200	243,575.63	0.00	0.00		
Total Expenditures		560,256,164.46	546,525,452.59	419,653,282.39	76.79%	
Excess (Deficiency) of Revenues Over (Under) Expenditures		(33,161,717.71)	(34,115,939.90)	29,229,808.34		
OTHER FINANCING SOURCES (USES)						
Long-term Debt Proceeds, Sales of Capital Assets, & Loss Recoveries		100,000.00	183,176.82	124,539.75		
Transfers In	3600	11,697,064.63	15,568,110.00	6,356,126.05		
Transfers Out	9700	0.00	(3,000,000.00)	(3,000,000.00)		
Total Other Financing Sources (Uses)		11,797,064.63	12,751,286.82	3,480,665.80		
Net Change in Fund Balances		(21,364,653.08)	(21,364,653.08)	32,710,474.14		
Fund Balances, Prior Year	2800	68,451,592.17	68,451,592.17	68,451,592.17		
Adjustment to Fund Balances	2891					
Fund Balances, Current Year	2700	47,086,939.09	47,086,939.09	101,162,066.31		

		Debt Service Fund					
The School District of Osceola County							
Revenue & Expenditures - Budget And Actual	Account	Budgeted	Amounts	Actual	Percentage of		
For the Fiscal Year through 4/30/2019	Number	Original	Current	Amounts	Current Budget		
REVENUE							
Federal Direct	3100	2,193,966.00	2,193,966.00	2,198,664.00	100.21%		
Federal Through State	3200	0.00	0.00	0.00			
State Sources	3300	761,297.87	761,297.87	0.00	0.00%		
Local Sources	3400	1,056,764.99	1,056,764.99	897,425.48	84.92%		
Total Revenues		4,012,028.86	4,012,028.86	3,096,089.48	77.17%		
EXPENDITURES							
Current:							
Instruction	5000	0.00	0.00	0.00			
Pupil Personnel Services	6100	0.00	0.00	0.00			
Instructional Media Services	6200	0.00	0.00	0.00			
Instruction and Curriculum Development Services	6300	0.00	0.00	0.00			
Instructional Staff Training Services	6400	0.00	0.00	0.00			
Instruction Related Technology	6500	0.00	0.00	0.00			
Board	7100	0.00	0.00	0.00			
General Administration	7200	0.00	0.00	0.00			
School Administration	7300	0.00	0.00	0.00			
Facilities Acquisition and Construction	7400	0.00	0.00	0.00			
Fiscal Services	7500	0.00	0.00	0.00			
Food Services	7600	0.00	0.00	0.00			
Central Services	7700	0.00	0.00	0.00			
Pupil Transportation Services	7800	0.00	0.00	0.00			
Operation of Plant	7900	0.00	0.00	0.00			
Maintenance of Plant	8100	0.00	0.00	0.00			
Administrative Tech Services	8200	0.00	0.00	0.00			
Community Services	9100	0.00	0.00	0.00			
Debt Service	9200	31,387,334.18	31,387,334.18	13,770,578.66	43.87%		
Total Expenditures		31,387,334.18	31,387,334.18	13,770,578.66	43.87%		
Excess (Deficiency) of Revenues Over (Under) Expenditures		(27,375,305.32)	(27,375,305.32)	(10,674,489.18)			
OTHER FINANCING SOURCES (USES)							
Long-term Debt Proceeds, Sales of Capital Assets, & Loss Recoveries	3700	0.00	0.00	0.00			
Payment to Escrow Agent	9276	0.00	0.00	0.00			
Transfers In	3600	29,720,300.85	29,720,300.85	12,879,439.73			
Transfers Out	9700	0.00	0.00	0.00			
Total Other Financing Sources (Uses)		29,720,300.85	29,720,300.85	12,879,439.73			
Net Change in Fund Balances		2,344,995.53	2,344,995.53	2,204,950.55			
Fund Balances, Prior Year	2800	15,955,649.50	15,955,649.50	15,955,649.50			
Adjustment to Fund Balances	2891						
Fund Balances, Current Year	2700	18,300,645.03	18,300,645.03	18,160,600.05			

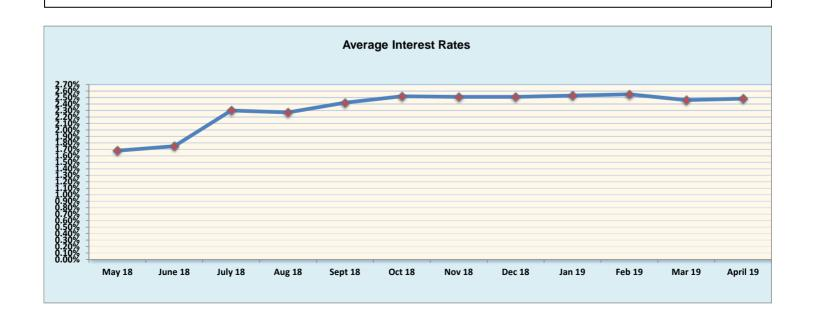
		Capital Projects Fund				
The School District of Osceola County						
Revenue & Expenditures - Budget And Actual	Account	Budgeted	Budgeted Amounts		Percentage of	
For the Fiscal Year through 4/30/2019	Number	Original	Current	Amounts	<b>Current Budget</b>	
REVENUE						
Federal Direct	3100	0.00	0.00	0.00		
Federal Through State	3200	0.00	0.00	0.00		
State Sources	3300	4,013,146.00	8,127,767.00	5,562,700.90	68.44%	
Local Sources	3400	133,201,370.00	156,277,716.00	135,823,527.72	86.91%	
Total Revenues		137,214,516.00	164,405,483.00	141,386,228.62	86.00%	
EXPENDITURES						
Current:						
Instruction	5000	0.00	0.00	0.00		
Pupil Personnel Services	6100	0.00	0.00	0.00		
Instructional Media Services	6200	0.00	0.00	0.00		
Instruction and Curriculum Development Services	6300	0.00	0.00	0.00		
Instructional Staff Training Services	6400	0.00	0.00	0.00		
Instruction Related Technology	6500	0.00	0.00	0.00		
Board	7100	0.00	0.00	0.00		
General Administration	7200	0.00	0.00	0.00		
School Administration	7300	0.00	0.00	0.00		
Facilities Acquisition and Construction	7400	232,079,627.52	239,294,830.20	74,682,262.73	31.21%	
Fiscal Services	7500	0.00	0.00	0.00		
Food Services	7600	0.00	0.00	0.00		
Central Services	7700	0.00	0.00	0.00		
Pupil Transportation Services	7800	0.00	0.00	0.00		
Operation of Plant	7900	0.00	0.00	0.00		
Maintenance of Plant	8100	0.00	0.00	0.00		
Administrative Tech Services	8200	0.00	0.00	0.00		
Community Services	9100	0.00	0.00	0.00		
Debt Service	9200	0.00	0.00	0.00		
Total Expenditures		232,079,627.52	239,294,830.20	74,682,262.73	31.21%	
Excess (Deficiency) of Revenues Over (Under) Expenditures		(94,865,111.52)	(74,889,347.20)	66,703,965.89		
OTHER FINANCING SOURCES (USES)						
Long-term Debt Proceeds, Sales of Capital Assets, & Loss Recoveries	3700	0.00	0.00	206,600.00		
Transfers In	3600	0.00	0.00	0.00		
Transfers Out	9700	(41,173,789.85)	(45,288,410.85)	(19,235,565.78)		
Total Other Financing Sources (Uses)		(41,173,789.85)	(45,288,410.85)	(19,028,965.78)		
Net Change in Fund Balances			(120,177,758.05)	47,675,000.11		
Fund Balances, Prior Year	2800	200,901,190.48	200,901,190.48	200,901,190.48		
Adjustment to Fund Balances	2891					
Fund Balances, Current Year	2700	64,862,289.11	80,723,432.43	248,576,190.59		

		Special Revenue Fund						
The School District of Osceola County								
Revenue & Expenditures - Budget And Actual	Account	Budgeted	Budgeted Amounts		Percentage of			
For the Fiscal Year through 4/30/2019	Number	Original	Current	Amounts	<b>Current Budget</b>			
REVENUE								
Federal Direct	3100	4,391,805.71	4,511,761.71	1,629,091.99	36.11%			
Federal Through State	3200	88,940,623.59	96,749,724.63	52,395,970.74	54.16%			
State Sources	3300	485,741.00	487,877.00	487,877.00	100.00%			
Local Sources	3400	1,714,500.00	1,857,259.52	1,947,331.13	104.85%			
Total Revenues		95,532,670.30	103,606,622.86	56,460,270.86	54.49%			
EXPENDITURES								
Current:								
Instruction	5000	33,928,515.53	36,899,934.06	17,601,379.83	47.70%			
Pupil Personnel Services	6100	4,353,504.40	4,867,857.26	2,247,838.41	46.18%			
Instructional Media Services	6200	237,616.80	266,405.62	174,071.47	65.34%			
Instruction and Curriculum Development Services	6300	7,741,330.80	7,803,285.77	5,139,248.93	65.86%			
Instructional Staff Training Services	6400	6,509,052.53	8,804,591.90	3,777,733.18	42.91%			
Instruction Related Technology	6500	136,553.44	143,687.53	114,726.04	79.84%			
Board	7100	0.00	0.00	0.00				
General Administration	7200	890,408.45	1,388,397.57	1,012,667.98	72.94%			
School Administration	7300	6,504.35	68,986.19	11,064.91	16.04%			
Facilities Acquisition and Construction	7400	0.00	0.00	0.00				
Fiscal Services	7500	0.00	0.00	0.00				
Food Services	7600	39,530,598.31	43,580,125.12	25,366,202.37	58.21%			
Central Services	7700	485,484.11	983,161.95	523,199.16	53.22%			
Pupil Transportation Services	7800	548,050.97	651,939.58	189,363.02	29.05%			
Operation of Plant	7900	637.25	54,297.79	4,975.50	9.16%			
Maintenance of Plant	8100	34,528.92	1,086,125.79	165,733.30	15.26%			
Administrative Tech Services	8200	29,644.12	150,002.94	25,811.54	17.21%			
Community Services	9100	1,400,000.00	1,401,159.10	1,301,207.68	92.87%			
Debt Service	9200	0.00	0.00	0.00				
Total Expenditures		95,832,429.98	108,149,958.17	57,655,223.32	53.31%			
Excess (Deficiency) of Revenues Over (Under) Expenditures		(299,759.68)	(4,543,335.31)	(1,194,952.46)				
OTHER FINANCING SOURCES (USES)								
Long-term Debt Proceeds, Sales of Capital Assets, & Loss Recoveries		0.00	0.00	0.00				
Transfers In	3600	0.00	0.00	0.00				
Transfers Out	9700	(243,575.63)	0.00	0.00				
Total Other Financing Sources (Uses)		(243,575.63)	0.00	0.00				
Net Change in Fund Balances		(543,335.31)	(4,543,335.31)	(1,194,952.46)				
Fund Balances, Prior Year	2800	19,623,059.74	19,623,059.74	19,623,059.74				
Adjustment to Fund Balances	2891							
Fund Balances, Current Year	2700	19,079,724.43	15,079,724.43	18,428,107.28				

		Internal Service Fund				
The School District of Osceola County						
Revenue & Expenditures - Budget And Actual	Account	Budgeted		Actual	Percentage of	
For the Fiscal Year through 4/30/2019	Number	Original	Current	Amounts	Current Budget	
REVENUE						
Federal Direct	3100	0.00	0.00	0.00		
Federal Through State	3200	0.00	0.00	0.00		
State Sources	3300	0.00	0.00	0.00		
Local Sources	3400	61,583,815.00	62,113,398.44	49,945,374.36	80.41%	
Total Revenues		61,583,815.00	62,113,398.44	49,945,374.36	80.41%	
EXPENDITURES						
Current:						
Instruction	5000	0.00	0.00	0.00		
Pupil Personnel Services	6100	0.00	0.00	0.00		
Instructional Media Services	6200	0.00	0.00	0.00		
Instruction and Curriculum Development Services	6300	0.00	0.00	0.00		
Instructional Staff Training Services	6400	0.00	0.00	0.00		
Instruction Related Technology	6500	0.00	0.00	0.00		
Board	7100	0.00	0.00	0.00		
General Administration	7200	0.00	0.00	0.00		
School Administration	7300	0.00	0.00	0.00		
Facilities Acquisition and Construction	7400	0.00	0.00	0.00		
Fiscal Services	7500	0.00	0.00	0.00		
Food Services	7600	0.00	0.00	0.00		
Central Services	7700	0.00	0.00	0.00		
Pupil Transportation Services	7800	0.00	0.00	0.00		
Operation of Plant	7900	0.00	0.00	0.00		
Maintenance of Plant	8100	0.00	0.00	0.00		
Administrative Tech Services	8200	0.00	0.00	0.00		
Community Services	9100	0.00	0.00	0.00		
Debt Service	9200	0.00	0.00	0.00		
Proprietary Expenses	9900	68,135,215.00	68,664,798.44	55,298,434.67	80.53%	
Total Expenditures		68,135,215.00	68,664,798.44	55,298,434.67	80.53%	
Excess (Deficiency) of Revenues Over (Under) Expenditures		(6,551,400.00)	(6,551,400.00)	(5,353,060.31)		
OTHER FINANCING SOURCES (USES)						
Long-term Debt Proceeds, Sales of Capital Assets, & Loss Recoveries		0.00	0.00	0.00		
Transfers In	3600	0.00	3,000,000.00	3,000,000.00		
Transfers Out	9700	0.00	0.00	0.00		
Total Other Financing Sources (Uses)		0.00	3,000,000.00	3,000,000.00		
Change in Net Assets		(6,551,400.00)	(3,551,400.00)	(2,353,060.31)		
Net Assets, Prior Year	2800	15,383,505.06	15,383,505.06	15,383,505.06		
Adjustment to Net Assets	2891		<u> </u>			
Net Assets, Current Year	2700	8,832,105.06	11,832,105.06	13,030,444.75		

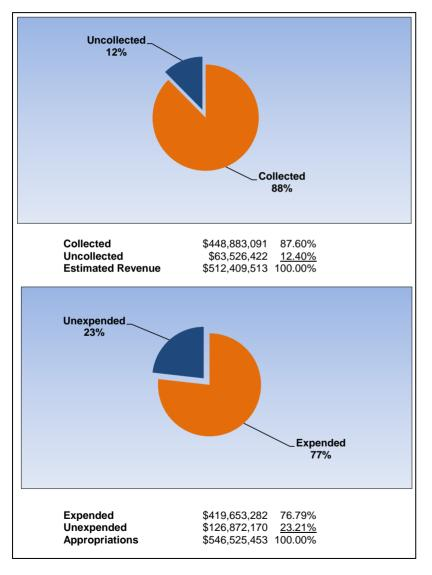
<b>Investment Summary</b>
April 2019

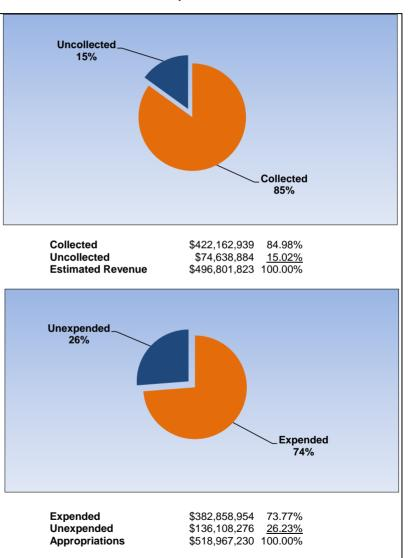
	Amount				Interest Rate
Cash Equivalents:					
State Board of Administration (SBA) Florida Prime	\$	87,824,540			2.61%
Florida Education Investment Trust Fund	\$	87,467,074			2.54%
Money Market	\$	1,408,557			2.43%
Total Cash Equivalents			\$	176,700,171	
Investments:					
Sinking Fund (QSCB)	\$	18,070,278			1.91%
Investment - CO STB	\$	23,813,538			2.49%
Investment - Surplus	\$	104,545,241			2.43%
SBE Debt Service (CO&DS) Fund	\$	88,477			1.01%
SBE Lease Payment Account	\$	0			0.00%
Total Investments			\$	146,517,534	
Total/Average - Cash Equivalents and Investments			\$	323,217,705	2.48%



## **General Fund**

April 2019 April 2018





## **Internal Service Fund**

April 2019 April 2018

